DIRECTIONS


- 1) Students will choose a mat.
- 2) Students will use a paperclip and pencil to create a spinner on their mat.
- 3) Students will spin on the spinner.
- 4) If student spins a capital letter, they will cover or cross out a matching lowercase letter on the mat.

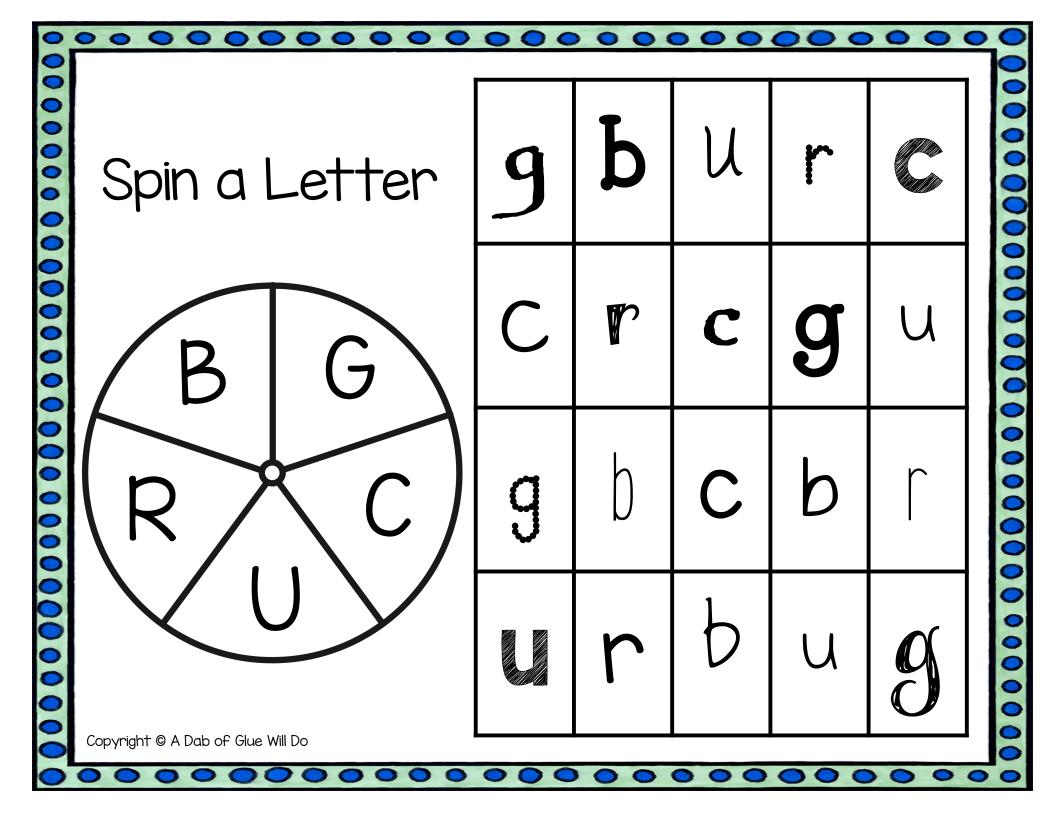
QUICK DIFFERENTIATION KIDS THAT NEED A CHALLENGE:

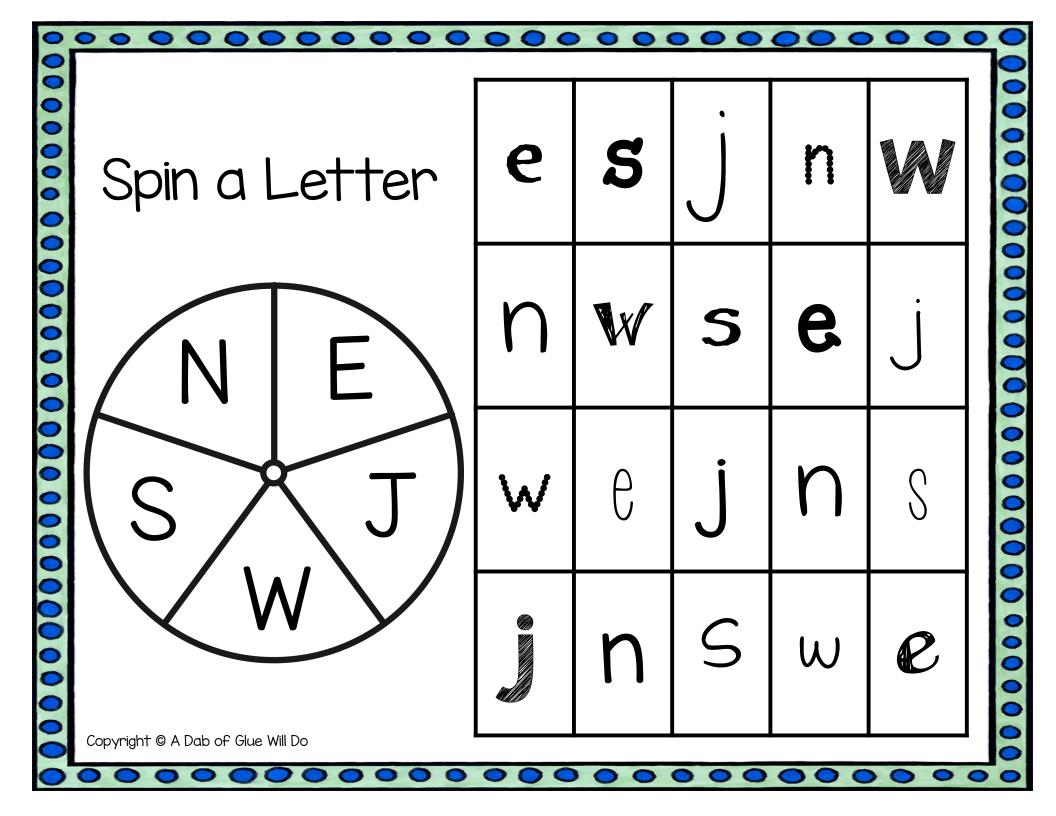
- 1) Students can say the sound that the letter makes.
- 2) Students can generate a word that begins with the sound that the letter makes.


KIDS THAT NEED A REVIEW:


- Give students an alphabet chart that has both capital and lowercase letters on it.
- 2) You can make these puzzles self checking, by adding marks on the back of the correct puzzle pairs.








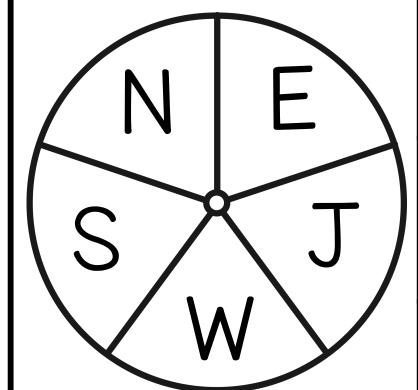






Spin a Letter Copyright © A Dab of Glue Will Do

Spin a Letter



e	S	J	n	
		5	e	j
V	9	j	n	S
	n	S	W	e

Copyright © A Dab of Glue Will Do

