





DAB of GLUE will do

# DECEMBER BEGINNING SOUNDS WRITE THE ROOM DIRECTIONS

Objective: Students will identify beginning sounds in words.

Teacher can use cards as a write the room activity or put in a basket/on a ring to use as task cards in a center.

- 1) Cut the cards and tape/hang them around the room at eye level for your students.
- 2) Give your students the recording sheet that matches their skill level.
- 3) Students will walk around the room and find each card, follow the directions, and record the answer in the corresponding section on the recording sheet.

### QUICK DIFFERENTIATION

#### KIDS THAT NEED A CHALLENGE:

- 1) Give students the recording sheet that has them write the beginning sound.
- 2) Have students produce another word with the same beginning sound.
- 3) Have students attempt to write the word on the back.

#### KIDS THAT NEED A REVIEW:

- 1) Give students the recording sheet that has them trace the beginning sound.
- 2) Provide students with an alphabet chart.
- 3) Work with students in a small group and review isolating the beginning sound.














Copyright © A Dab of Glue Will Do































Glue WIII Do Copyright © A Dalo of Glue WIII Do










Copyright © A Dab of Glue Will Do

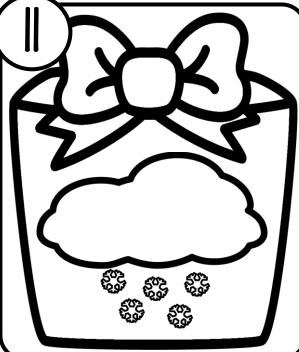
Copyright © A Dab of Glue Will Do



















Copyright © A Dab of Glue Will Do


















Copyright © A Dab of Glue Will Do








Glue WIII Do Copyright © A Dato of Glue WIII Do








Copyright © A Dab of Glue Will Do


Copyright © A Dab of Glue Will Do



Name:\_\_\_\_\_

Write the Room : BEGINNING SOUNDS :


**Directions:** Walk around the room looking for cards. Trace the beginning sound.



Name:\_\_\_\_

Write the Room : BEGINNING SOUNDS :

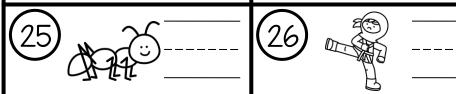
**Directions:** Walk around the room looking for cards. Trace the beginning sound.



Name Directions the beginning	<b>1e:</b> : Walk around the ng sound.	room looking	g for cards. Trace				Room SOUNDS
		2		3		4	
5		6		7		8	
9		10	0		9	12	
(3)		(14)		(5)	X	16)	
( <del>7</del> )		18		19		20	
21		22		23		24)	
25)		26)					Conversible & A. Dolo of Cilian Mill

Nan Directions the beginn	<b>s:</b> Walk around the ro	oom looking	g for cards. Trace	_	Write BEGINN	the ING	Room
	•	2		3		4	
5		6		7		8	
9		(0)				12	
(13)		[4]	•	(15)	X	<b>6</b>	
17		(8)		(19)		20	
<u>(21)</u>		22		23)	V	24)	
25)		26)					Copyright © A Dab of Glue Will Do


Write the Room: Name: Directions: Walk around the room looking for cards. Write **BEGINNING SOUNDS:** the beginning sound.



Name:

### Write the Room : BEGINNING SOUNDS :

Directions:	Walk ar	round the	room	looking	for	cards.	Write
the beginning	g sound	<del>l</del> .					



Name:	he room looking for cards. Write	<b>W</b> BE	rite the I GINNING S	Room
		3	4	
5		7	8	
9			12	
[3]		[5]		
[7]		<u> </u>	20	
<u>2</u> l)		23	24	
25		- - -	•	·
	•			Copyriaht © A Dab of Glue Will Do

Name:	und the room looking for card	ds. Write BEG	rite the Room SINNING SOUNDS
	2	3	4
5	6	7	8
9	10		12
(13)	(14)	(15)	16)
(I7)	18	19	20
<u>(21)</u>	22	23)	24)
25)	26)		

Write the Room: Name: Directions: Walk around the room looking for cards. Write the **BEGINNING SOUNDS:** beginning sound for each picture. am ave OX 5 ilk strich ueen axi Ю ucchini amel rapes now 13 15 16 olphin ock gloo -ray 18 19 mbrella iano ey ammer olk lower ampire ion 25 26 nt inja

## WANT MORE?

Buy this Kindergarten

Write the Room Bundle

and SAVE BIG!

